Effect of Feeding Different Levels of Dietary Protein and Addition of Baker's Yeast (*Saccharomyces cerevisiae*) on Rumen Fermentation Characteristics of Awassi Male Lambs

Shaker A. HASSAN^{1*}, Ali A. SAEED²

¹Dept. of Anim. Res. College of Agric. Univ. of Baghdad, Iraq ²Dept. of Anim. Res. College of Agric. Univ. of Babylon, Iraq

Received (Geli Tarihi) : 21.03.2013

Accepted (Kabul Tarihi) :26.04.2013

Abstract: Twenty four individually fed Awassi male lambs were used in factorial experiment to investigate their responses to feeding concentrate diets containing three levels of dietary crude protein (CP) each was offered without or with baker's yeast, *Saccharomyces cerevisiae* (SC) at rate of 0.5% (on DM basis). Concentrates were offered at rate of 3% of live body weight with free choice of barley straw. Rumen liquids were withdrawn before feeding (0 time), 3 and 6 hrs post feeding, Results revealed that higher ruminal pH and total volatile fatty acids (TVFA) concentration (P<0.05) were observed in rumen liquid withdrawn from group of lambs fed the higher level of CP. Results also revealed that addition of SC increased ruminal pH (P<0.01) and both TVFA concentration and molar proportion of propionic acid (P<0.05), while it decreased (P<0.01) ruminal NH₃-N concentration. In conclusion Interaction effect showed that lower ammonia N in the rumen liquid was detected in samples withdrawn from lambs fed diet containing medium level of CP and addition of SC. Higher TVFA and propionic concentrations (P<0.05) accompanied with lower (P<0.05) acetate: propionate ratio.

Keywords: Protein, yeast ,rumen characteristics, lambs

INTRODUCTION

Researchers in the field of ruminant nutrition had been interested in manipulating the ruminal ecosystem to increase production efficiency of ruminants. Manipulating rumen digestion system through the addition of direct feed microbial (DFM) and a fibrolytic enzyme to ruminant rations so as to enhance cellulose digestion and improve animal performance received the most interest in recent years (Haddad and Goussous, 2005; Hassan and Saeed, 2013). Incorporation of cereal grains to ruminant diets maximizes production levels; however, this may lead to produce large quantities of lactate in the rumen (Beauchemin, et. al., 2000; Bal and Göksu, 2013). Lactate is normally utilized by specific bacteria and thus the pH is maintained above 6.0. At this pH value the cellulolytic bacteria thrive well, derive their energy requirements and produce VFA (Bowen, 2009). Incorporation of yeasts into ruminant diets is thought to help decrease ruminal lactate (Rossi, et. al, 2006), enhance utilization of NH3-N by rumen microbes and reduce acetate to propionate ratio (Lascano and Heinrichs, 2009). The objective of the current study is to investigate the effect of utilization of yeast(Saccharomyces cerevisiae) in the fattening diet of Awassi lambs on the rumen fermentation characteristics, considering performance of these farm animals as a function of changes in fermentation processes.

MATERIAL and METHOD

Twenty four Awassi male lambs weighing 26.5 kg and 4-6 months of age were used to investigate changes in rumen fermentation characteristics due to feeding three levels of dietary CP (11.5, 13.5 and 15.5%), each level was offered either alone or with the addition of baker's yeast {(*Saccharomyces cerevisiae*, SC, (0 or

0.5%). Concentrate diets were formulated including all these variables, and were offered to lambs at rate of 3% of live BW in addition to free choice of barley straw.

The commercial product of baker's yeast SC used as additive and it contained about 5.6×10^8 colony forming unit (CFU). Chemical analysis of diets including Dry matter (DM), organic matter (OM), crude protein (CP), ether extracts (EE) and crude fiber (CF) were determined according to AOAC (1990). Neutral detergent fiber (NDF), acid detergent fiber (ADF) and acid detergent lignin (ADL) were determined according to the method of Goering and Van Soest (1970).

Rumen fluid samples were withdrawn from half of the same lambs before feeding (zero time), 3 and 6 hours post feeding using a stomach tube as described by Saeed (2008). Rumen fluid was immediately measured for pH using Orian 680 digital pH meter, USA, which was adjusted with 4 and 9 standard pH solutions. Samples were then filtered through four layers of cheesecloth to discard the sold unfermented particles. Then 10 ml subsamples were preserved by addition of 0.2 ml of 50% sulfuric acid to kill bacterial action and capture ammonia, and stored at -20 C° until subsequent analysis (Kazemi-Bonchenari, et. al., 2010).

Frozen strained rumen fluid samples were thawed at room temperature and shaken, then the contents were transferred into glass tubes and centrifuged, the supernatant was analyzed for ruminal ammonia-N by the method of steam distillation with MgO (AOAC, 1990), TVFA by the method of Markham (1942). The molar proportions of individual VFA were determined by chromatography technique using high performance liquid chromatography (HPLC) according to Zinn and Owens (1986).

^{*}Corresponding author: Hassan, S.A., shakeratar@yahoo.com

KSÜ Do a Bil. Derg., 16(2), 2013 KSU J. Nat. Sci., 16(2), 2013

Data obtained was statistically analyzed using 3×2 factorial experiment design using completely randomized design model (CRD) procedure by (SAS, 2001). Duncan's multiple range tests was used to determine the significance of differences between treatments means (Duncan, 1955). Analysis of variance

was carried out on all data. The treatments were partitioned into main effects and their interactions. Formulation and chemical composition of concentrate diets, straw are presented in Tables 1, 2 and 3 respectively.

Table 1. The formulation of experimental concentrate diets (%)

Level of CP %	11.50		13.50		15.50	
SC* %	0	0.5	0	0.5	0	0.5
Treatments no.	T ₁	T ₂	T ₃	T_4	T ₅	T ₆
Ingredients %						
Barley	40	40	40	40	40	40
Wheat bran	35	35	35	35	35	35
Yellow corn	18	18	13	13	8	8
SBM	5	5	10	10	15	15
baker's yeast (SC)	0	0.5	0	0.5	0	0.5
Mineral and vitamin mixture	2	2	2	2	2	2

*Baker's yeast (SC) was incorporated as additive.

Table 2. Chemical analysis of ingredients used in formulating of concentrate diets(%).

•	U	U		
Ingredients	Barley	Yellow corn	Soybean meal	Wheat bran
DM %	92.31	91.21	90.78	90.15
% of DM				
OM	90.32	92.60	91.23	92.00
СР	8.40	8.55	43.09	13.82
CF	6.24	3.89	5.31	9.60
EE	3.20	4.63	2.65	4.96
NFE	72.48	75.53	40.18	63.62
NDF	25.22	13.72	45.46	50.50
ADF	5.78	6.25	10.85	13.23
Cellulose	4.76	4.49	8.72	10.22
Hemicellulose	19.44	7.47	34.61	37.27
ADL	1.02	1.76	2.13	3.01

Table 3. Chemical composition of different concentrate diets and straw (% on DM basis).

Items/ diets	Concentrate diets					Donlary	
Level of CP %	11.50		13.50		15.50		Barley
Addition of SC %	0	0.5	0	0.5	0	0.5	straw
DM	93.71	93.95	93.89	93.97	94.16	94.00	95.72
OM	93.47	93.72	93.97	94.49	93.62	94.18	90.19
СР	11.38	11.65	13.36	13.56	15.38	15.62	2.43
CF	7.00	6.93	7.00	6.72	6.85	6.75	40.17
EE	2.89	2.57	3.01	2.54	3.10	2.29	2.09
NFE	72.20	72.57	70.60	71.67	68.29	69.52	45.50
NDF	36.02	40.73	34.41	35.83	35.20	39.68	72.94
ADF	8.56	9.52	7.33	7.99	8.38	8.13	51.96
Cellulose	6.30	6.92	5.08	5.91	5.87	6.03	38.93
Hemicellulose	27.46	31.21	27.08	27.84	26.82	31.55	20.98
ADL	2.26	2.60	2.25	2.08	2.51	2.10	13.03
RDN	1.27	1.30	1.50	1.51	1.72	1.74	0.15
UDN	0.54	0.55	0.64	0.65	0.73	0.74	0.23
* ME	12.13	12.17	12.10	12.10	12.02	11.96	6.83

* Metabolizable energy (ME) values are estimated according to equation of Kearl (1982).

 $ME (MJ/kg DM) = [-0.45 + (0.04453 \times \% TDN)] \times 4.184$

TDN is estimated according to equations of Kearl (1982) as follows:

TDN for roughages (% of DM) = -17.2649+1.2120(% CP) +0.8352% NFE+2.4637% EE+0.4475 % CF

TDN for concentrate (% of DM) = 40.3227+0.5398 % CP+0.4448 % NFE+1.4218% EE-0.7007 % CF

RESULTS and DISCUSSION

Effects of level of dietary protein and addition of yeast on rumen fermentation characteristics were estimated as mean values for all sampling time during which samples of rumen liquid were withdrawn from experimental lambs, while, the diurnal changes in these parameters have been illustrated histogramatically taking into consideration that sampling time was not introduced in the statistical analysis to avoid exaggerations and complications.

Mean effect of dietary levels of protein (A) on rumen fermentation characteristics

Higher ruminal pH (P<0.05) was observed in samples of rumen liquid withdrawn from a group of lambs fed the higher level of CP. Fievez, et. al., (2001) reported that the levels of CP were significantly alter the

ruminal pH. This may be attributed to higher ruminal NH₃-N may be produced due to feeding high level of CP. The increased concentration of NH₃-N with increasing CP content was observed by Gaafar, et. al., (2009). Differences in ruminal pH may also result from variations of VFA concentrations, because ruminal pH reflects the rate of fermentation of carbohydrate (Galip, 2006). Results shown in the Table 4, revealed that higher (P<0.01) ruminal NH₃-N concentration was accompanied with each increase in the level of dietary CP; Similar results were observed by Al-Malah (2007). Shamoon, et. al., (2009) and Chen, et. al., (2010) observed that NH₃-N level increased (P<0.01) with increasing CP level, the increased concentration of NH₃-N was mainly explained by a higher production of ammonia from the degradation of proteins in the rumen (Mathieu, et. al., 1996).

Table 4. Main effect of levels of dietary protein (A) on rumen fermentation characteristics

	L	Significance of		
		effects		
	Low Medium		High	n = 72
pH	$6.74^{b} \pm 0.08$	$6.76^{b} \pm 0.08$	$6.98^{a} \pm 0.07$	*
NH ₃ -N mg/ 100 ml	$16.79^{\circ} \pm 0.68$	$20.20^{b} \pm 0.74$	$23.59^{a} \pm 0.74$	**
TVFA mmol/l	$111.25^{b} \pm 2.43$	$112.87^{b} \pm 2.38$	$119.47^{a} \pm 2.11$	*
Acetic acid (%) C_2	64.59 ± 0.36	63.17 ± 0.25	63.52 ± 0.20	NS
Propionic acid (%) C_3	$20.56^{\circ} \pm 0.27$	$22.54^{a} \pm 0.23$	$21.09^{b} \pm 0.16$	*
Butyric acid (%) C ₄	11.90 ± 0.19	11.20 ± 0.09	12.06 ± 0.23	NS
C ₂ :C ₃	$3.15^{a}\pm0.05$	$2.80^{\rm c}\pm0.03$	$3.01^{b} \pm 0.02$	*

Means having different letters at the same row are significantly different.

* (P<0.05) ** (P<0.01) NS= non significant

TVFA Ruminal concentration increased significantly (P<0.05) with high level of dietary CP, similar result was obtained by Christensen, et. al., (1993) though, insignificant differences were detected with low and medium levels; this agrees with other findings demonstrating no effect of increasing level of CP on TVFA (Chen, et. al., 2010). Since ruminal concentration of VFA is the net result of their production and absorption and the rate of absorption increases as ruminal pH decreases (Dijkstra, et. al., 1993), the higher concentration of TVFA observed with high level of CP in the current study may be attributed to lower absorption through the rumen epithelium as evidenced by higher ruminal pH recorded with this level. Higher ruminal NH₃-N and TFVA accompanied with high level of CP may refer to ruminal condition leading to inefficient synchronization between rate of N and energy release. Results obtained also revealed that the molar proportion of both acetic and butyric acids was not significantly affected by increasing level of CP, Similarly; Christensen, et. al., (1993) indicated that the dietary CP level did not alter the molar proportions of ruminal fluid of acetate, propionate, butyrate or the molar ratio of acetate to propionate. In the current study, propionic acid was significantly increased (P<0.05) due to increasing level of CP; Higher concentration of this

acid was observed with medium level; This may be attributed to the better ruminal condition leading to more efficient microbial activity (Chumpawadee, et. al., 2006). Improvement of ruminal propionic acid due to increasing dietary CP especially with the medium level resulted in decreased (P<0.05) acetic: propionic ratio; Therefore, a similar trend of changes in propionic acid concentration and acetic: propionic acid ratio was observed. Diurnal changes in rumen fermentation parameters as affected by increasing levels of dietary CP are presented in Figures 1, 2, 3, 4, 5, 6 and 7.

Main effect of addition of yeast on rumen fermentation characteristics

Addition of yeast resulted in higher (P<0.01) ruminal pH. A similar result was observed by many other studies (Yang, et. al., 2004 and Gaafar, et. al., 2009). This buffering effect could be resulted from a decrease in the ruminal lactate concentrations. Nisbet and Martin (1991) demonstrated that SC stimulates the uptake of lactate by *Selenomonas ruminantium*. This bacterium is one of the most important consumers of lactic acid that have been shown to be *in vitro* stimulated by yeast in an incubation of mixed rumen fluid (Newbold, et. al., 1998).

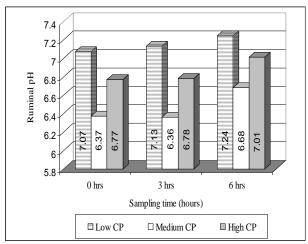


Figure 1. Diurnal pattern of ruminal pH

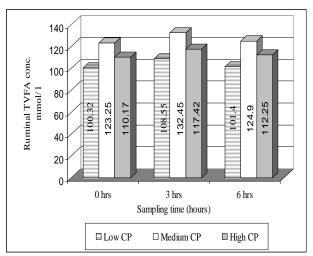


Figure 3. Diurnal pattern of ruminal TVFA acid molar proportion (%)

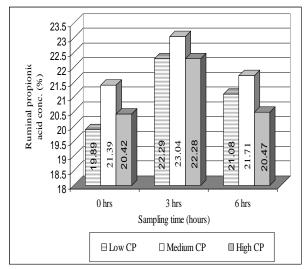


Figure 5. Diurnal pattern of ruminal butyric acid molar proportion (%)

3.3 3.2 Acetic: propionic acids ratio 3.1 3 2.9 2.8 2.7 3.26 3.04 2.87 3.07 2.75 2.91 3.18 2.79 ო 2.6 2.5 2.4 0 hrs 3 hrs 6 hrs

Sampling time (hours)

□ Medium CP

□ Hifgh CP

Figure 7. Diurnal pattern of ruminal acetic acid to propionic acid ratio

Low CP

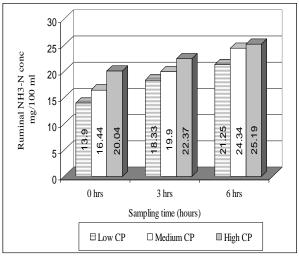


Figure 2. Diurnal pattern of ruminal NH₃-N concentration (mg/100 ml)

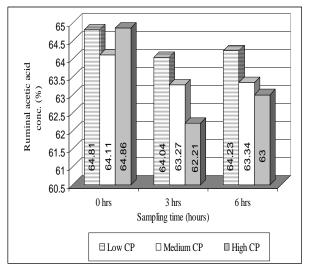


Figure 4. Diurnal pattern of ruminal acetic concentration (mmol/l)

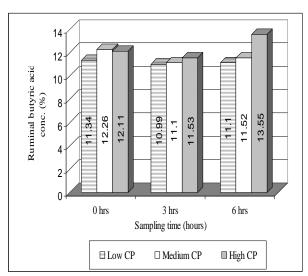


Figure 6. Diurnal pattern of ruminal butyric acid molar proportion (%)

Yeast is also able to compete with Streptococcus bovis, the main lactic acid producer in the rumen, for soluble sugars uptake (Chaucheyras, et al., 1996). Mathieu, et al. (1996) suggested that protozoa are involved in the effect of SC on the increase of rumen pH. Doreau and Jouany (1998) and Chevaux and Fabre (2007) observed that in individual animals, yeast reduced daily fluctuations in pH values and also decreased differences existing between them. This resulted in a higher stability of rumen environment during the day and may explain the highly significant increase detected in the current study. Our results(Table 5) also revealed that ruminal NH₃-N concentration was significantly decreased (P<0.01) due to addition of SC, similar finding was reported by many studies (Khadem, et. al., 2007 and Lascano and Heinrichs, 2009).

Table 5- Main effect of addition of SC (C) on rumen fermentation characteristics

	Additio	Addition of SC		
	Without	With	n = 72	
pH	$6.66^{b} \pm 0.06$	$6.99^{a} \pm 0.06$	**	
NH ₃ -N mg/ 100 ml	$22.04^{a} \pm 0.71$	$18.34^{b} \pm 0.65$	**	
TVFA mmol/l	$111.58^{b} \pm 1.83$	$117.48^{a} \pm 1.97$	*	
Acetic acid (%)	64.32 ± 0.25	63.20 ± 0.20	NS	
Propionic acid (%)	$20.82^{b} \pm 0.18$	$21.97^{a} \pm 0.23$	*	
Butyric acid (%)	11.50 ± 0.16	11.94 ± 0.15	NS	
C ₂ ;C ₃	$3.09^{a} \pm 0.04$	$2.88^{b} \pm 0.03$	*	

Means having different letters at the same row are significantly different.

* (P<0.05) ** (P<0.01) NS= non significant.

This decrease may be resulted from increased incorporation of ammonia into microbial protein (Chaucheyras and Fonty, 2001), and stimulation of microbial activity (Lascano and Heinrichs, 2009), or it may be a direct effect of yeast on reducing the degree of CP degradation (Eweedah, et. al., 2005). Our results concerning ruminal pH and NH₃-N disagree with those obtained by Yoon and Stern, (1996) who reported no significant effect of addition of yeast on ammonia-N concentration or pH of the rumen fluid. This disagreement may be attributed to the differences in the level of addition and/or different strains of SC used. Newbold, et. al., (1995) reported that some strains of yeast is effective whereas others are not.

Addition of SC led to a significant increase (P<0.05) in ruminal TVFA and propionic acid, whereas, both acetic and butyric acids concentrations were not affected. The beneficial effect of SC addition on TVFA concentrations was previously observed (El-Ghani, 2004 and Galip, 2006). This increase may be attributed to the enhancement of microbial activities (Erasmus, et. al., 1992); Ruminal microbial growth was stimulated through making use of specific soluble growth factors such as organic acids, B vitamins and AA provided by added yeast (Nisbet and Martin, 1991). The positive effect of addition of SC in the current study agrees with findings obtained by many workers (Newbold, et. al., 1996; Guedes, et. al., 2008). The increase in ruminal propionic acid may be represented the end products of lactate metabolized by lactate utilizing bacteria that stimulated by addition of yeast (Kung and Hession, 1995). Propionogenesis is often improved by yeast (Erasmus, et. al., 1992), but sometimes acetogenesis is stimulated (Chauchevras, et. al., 1995); consequently, the increase in ruminal propionate in the current study, seemed to be occurred at the expense of acetate. Similar result was shown by Plata, et. al., (1994). The reduction in ruminal acetate, though, insignificant in our results, is confirmed by in vitro study carried out by Lynch and Martin (2002). As expected, higher ruminal propionate accompanied with lower acetate concentrations due to addition of SC, resulted in a significantly (P<0.05) decrease in C₂:C₃ ratio. Similarly, Williams, et. al., (1991); Erasmus, et. al., (1992) and Lynch and Martin (2002) reported that acetate: propionate ratio was decreased due to supplementation with yeast. Diurnal changes in rumen fermentation parameters as affected by addition of yeast were presented in Figures 8, 9, 10, 11, 12, 13 and 14.



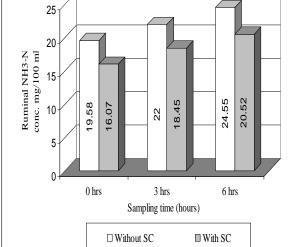


Figure 8. Diurnal pattern of ruminal pH

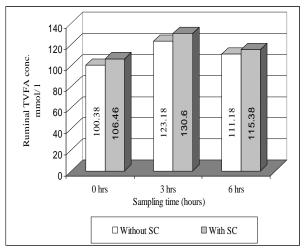


Figure 9. Diurnal pattern of ruminal TVFA concentration (mmol/l)

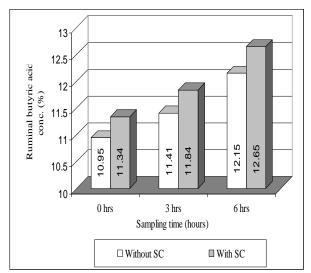


Figure 11. Diurnal pattern of ruminal propionic acid molar proportion (%)

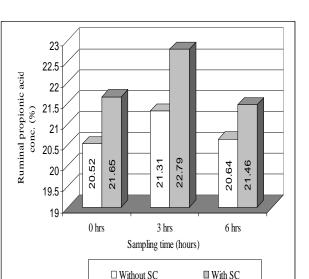


Figure 13. Diurnal pattern of ruminal acetic: propionic acid concentration (%)

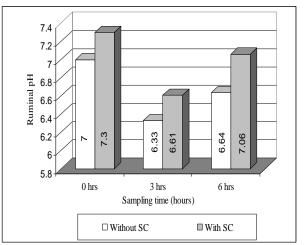


Figure 10. Diurnal pattern of ruminal NH₃-N concentration (mg/100 ml)

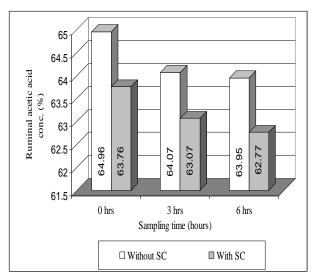


Figure 12. Diurnal pattern of ruminal acetic acid molar proportion (%)

Ara tırma Makalesi Research Article

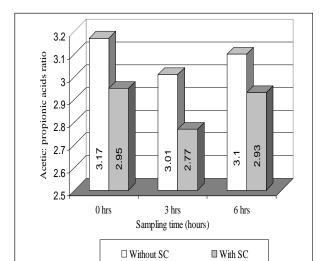


Figure 14. Diurnal pattern of ruminal butyric acid molar proportion (%)

Mean effect of the interactions between levels of dietary protein and addition of SC (A×C) on rumen fermentation characteristics

Ruminal pH was significantly (P<0.05) affected by this interaction (Table 6). Higher value was accompanied with a high level of dietary CP. Similar finding was observed by Fievez, et. al., (2001). As mentioned earlier, this may be attributed to higher ammonia produced (Gaafar, et. al., 2009). Ruminal NH₃-N concentration was significantly (P<0.01) affected by the above interaction, where, higher values occurred with increasing level of dietary CP. Similar results were demonstrated by many studies (Shamoon, et. al., 2009 and Chen, et. al., 2010).

The increased concentrations of NH_3 -N may be attributed to the ruminal degradation of CP (Mathieu, et. al., 1998). However, addition of SC decreased these values within each level of CP; similar results were

observed by many investigations (Khadem, et. al., 2007 and Lascano and Heinrichs, 2009).

This decrease may refer to increased incorporation of ammonia into microbial protein (Chauchevras and Fonty, 2001), due to stimulation of microbial activity (Lascano and Heinrichs, 2009) by soluble growth factors such as organic acids, B vitamins and amino acids, that it was believed to be supplied by SC (Waldrip and Martin, 1993). Scavenging excess oxygen from the rumen (Newbold, et. al., 1996) was another assumption. Ruminal TVFA was significantly (P<0.05) affected by the studied interaction. Results revealed that within each level of CP, addition of SC led to increase this parameter; Improvement of ruminal TVFA concentration due to addition of yeast was mentioned by works of (El-Ghani, 2004 and Galip, 2006). This improvement can be explained through the stimulation effect of SC addition on microbial activities (Erasmus, et. al., 1992). Results also showed that propionic acid and subsequently, acetic: propionic acid ratio were affected significantly (P<0.05) by this interaction, where, higher ruminal propionic acid concentration were observed due to addition of SC; Similarly, Kung and Hession, (1995) observed increased ruminal propionic acid concentration due to stimulating fermentation processes of ruminal transient lactic acid by SC. Higher concentration of propionic acid in addition to lower acetic: propionic acid ratio was detected in rumen liquid withdrawn from a group of lambs fed medium level of CP with added SC; Authors indicated that the effect of addition of SC to ruminant's diets may be propionogenic (Erasmus, et. al., 1992). Results of the current study revealed that this process was occurred as evidenced by increase propionic and decrease acetic acid concentrations and this may refer to better rumen condition which may reflect better performance.

	Interactions						Р
	A ₁ C ₁	A ₁ C ₂	A_2C_1	A_2C_2	A_3C_1	A ₃ C ₂	n = 72
pН	$6.57^{\circ} \pm 0.11$	$6.90^{ab} \pm 0.10$	$6.59^{\rm c}\pm0.12$	$6.92^{ab} \pm 0.10$	$6.81^{bc} \pm 0.08$	$7.14^{a}\pm0.11$	*
NH ₃ -N mg/ 100 ml	$18.31^{\rm c}\pm0.87$	$15.27^{d} \pm 0.88$	$22.48^{b} \pm 0.93$	$17.92^{\circ} \pm 0.71$	$25.35^{\text{a}}\pm0.96$	$21.84^{b} \pm 0.90$	**
TVFA mmol/l	105.90°±2.91	116.60 ^{ab} ±3.31	115.60 ^{ab} ±3.11	$123.35^{a} \pm 3.36$	113.25 ^{bc} ±3.06	112.50 ^{bc} ±3.04	*
Acetic acid (%)	65.49 ± 0.49	63.69 ± 0.39	63.67 ± 0.37	62.67 ± 0.28	63.81 ± 0.23	63.24 ± 0.31	NS
Propionic acid (%)	$19.93^{d} \pm 0.34$	$21.20^{bc} \pm 0.34$	$21.68^b\pm0.16$	$23.40^a\pm0.27$	$20.87^{c}\pm0.23$	$21.31^{bc} \pm 0.23$	*
Butyric acid (%)	11.66 ±0.32	12.14 ± 0.18	11.04 ± 0.13	11.37 ± 0.11	11.80 ± 0.31	12.32 ± 0.34	NS
C ₂ :C ₃	$3.29^{a}\pm0.08$	$3.01^{b} \pm 0.05$	$2.93^{b} \pm 0.03$	$2.67^{\circ} \pm 0.03$	$3.05^{b} \pm 0.03$	$2.96^{b} \pm 0.03$	*

Table 6. Mean effect of the interactions between levels of dietary protein and addition of yeast (A×C) on rumen fermentation characteristics

Means having different letters at the same row are significantly different.* (P<0.05) ** (P<0.01) NS= non significant.

A1, A2 and A3 represent low, medium and high level of CP respectively, C1 and C2 represent 0 and 0.5% of SC level respectively

REFERENCES

- Al-Mallah, O.D.M., 2007. Effect of protein levels in formaldehyde treated rations on coefficient of digestion and performance in Awassi lambs. PhD. Thesis, University of Mosul.
- AOAC., 1990.Official Methods of Analysis. 15th end. Association of Official Analytical Chemists, Arlington, Virginia.

- Bal, M.A. Göksu, S., 2013. Effects of Live Yeast Supplementation on Ruminal Parameters and Lactation Performance of Dairy Cows Fed Medium or High Levels of Dietary Concentrate. Kafkas Univ Vet. Fak. Derg. 19 (1): 57-62, DOI: 10.9775/kvfd.2012.7124
- Beauchemin, K.A., Rode L.M., Yang , W.Z., 2000. Relationship between low ruminal pH and fiber digestion or efficiency of microbial protein synthesis in cattle. Can. J. Anim. Sci., 80, 761 (Abstr.).
- Bowen, R., 2009. Nutrient absorption and utilization in ruminants. In Rumen Physiology and Rumination. http://www.vivo.colostate.edu/hbooks/pathphys/dige stion/herbivores/rum_absorb.html.
- Chaucheyras, F., Fonty G., 2001. Establishment of cellulolytic bacteria and development of fermentative activities in the rumen of gnotobiotically-reared lambs receiving the microbial additive *Saccharomyces cerevisiae* CNCM I-1077. Reprod. Nutr. Dev., 41:57–68.
- Chaucheyras, F., Fonty, G., Bertin, G., Gouet, P., 1995. In vitro utilization by a ruminal acetogenic bacterium cultivated alone or in association with an Archea methanogen is stimulated by a probiotic strain of *Saccharomyces cerevisiae*. Appl. Envir. Micro., 61:3466-3467.
- Chaucheyras, F., Fonty, G. Bertin, G. Salmon J.M., Gouet P., 1996. Effects of a strain of *Saccharomyces cervisiae* (Levucell SC1), a microbial additive for ruminants, on lactate metabolism *in vitro*. Can. J. Micro., 42, 927–933.
- Chen, S., Paengkoum, C. P. Xia, X. Na-Lumpang P., 2010. Effects of dietary protein on ruminal fermentation, nitrogen utilization and crude protein maintenance in growing Thai-indigenous beef cattle fed rice straw as roughage. J. Anim. Vet. Adv., 9, 2396-2400.
- Chevaux, E., Fabre M.M., 2007. Probiotic yeast in small ruminants. Feed Mix. 15: 28029.
- Christensen, R.A, Cameron, M.R., Klusmeyer, T.H., Elliott, J.P., Clark, J.H., Nelson, D.R., Yu, Y 1993. Influence of amount and degradability of dietary protein on nitrogen utilization by dairy cows. J. Dairy Sci., 76:3497-3513.
- Chumpawadee, S., Sommart, K. Vongpralub, T. Pattarajinda, V. 2006. Effects of synchronizing the rate of dietary energy and nitrogen release on ruminal fermentation, microbial protein synthesis, blood urea nitrogen and nutrient digestibility in beef cattle. Asian-Aust. J. Anim. Sci., 19:181-188.
- Dijkstra, J., Boer, H., van Bruchem, J., Bruining, M., Tamminga, S. 1993. Absorption of volatile fatty acids from the rumen of lactating dairy cows as influenced by volatile fatty acid concentration, pH and rumen liquid volume. Br. J. Nutr., 69:385–396.
- Doreau, M., Jouany , J.P., 1998. Effect of a Saccharomyces cerevisiae culture on nutrient digestion in lactating dairy cows. J. Dairy Sci., 81: 3214-3221.

- Duncan, D. B. 1955. Multiple range and multipl "F" test. Biometrics, 11:1-12.
- El-Ghani, A.A., 2004 Influence of diet supplementation with yeast culture (*Saccharomyces cerevisiae*) on performance of Zaraibi goats. Small Ruminant Res., 52: 223-229.
- Erasmus, L.J., Botha, P.M., Kistner, A. 1992. Effect of yeast culture supplement in production, rumen fermentation and duodenal nitrogen flow in dairy cows. J. of Dairy Sci., 75, 3056-3061.
- Eweedah, N.M., Mohsen, M.K., Bassiouni, M.I., Ali, M.F., Khalafalla, M.M., 2005 . Performance of lambs fed on rations containing soybean meal treated with formaldehyde and probiotics. 1. Feeding value, rumen fermentation and degradability. Egyp. J. Nutr. and Feeds. (Special Issue), 8: 361.
- Fievez, V., De Fauw, K., Notteboom, K. Demeyer, D., 2001. Effect of level and origin of rumen degradable nitrogen on rumen microbial growth and nitrogen utilization efficiency of animals fed maize silage at maintenance. Reprod. Nutr. Dev., 41, 349–364.
- Gaafar, H.M.A., Mohi El-Din, A.M. A., Basiuoni, M.I., El-Riedy. K.F.A., 2009. Effect of concentrate to roughage ratio and baker's yeast supplementation during hot season on performance of lactating buffaloes. Slovak J. Anim. Sci., 42, (4): 188 – 195.
- Galip, N., 2006 . Effects of dietary Saccharomyces cerevisiae live yeast culture supplementation on ruminal digestion and protozoa count in rams fed with diets with low or high ratio forage/concentrate. Revue Méd. Vét., 157, 12, 609-613.
- Goering, H.K. Van Soest, P.J. 1970. Forage fiber analysis, U.S. Department of Agriculture, Handbook. No. 379, 1-20.
- Guedes, C.M., Gonc, alves, D. Rodrigues, M.A.M., Dias-da-Silva, A. 2008. Effects of a *Saccharomyces cerevisiae* yeast on ruminal fermentation and fiber degradation of maize silages in cows. Anim. Feed Sci. Tech., 145, 27–40.
- Haddad, S.G., Goussous S.N. 2005. Effect of yeast culture supplementation on nutrient intake, digestibility and growth performance of Awassi lambs. Anim. Feed Sci. Tech., 18: 343-348.
- Hassan, S.A., Saeed, A.A. 2013. Effect of Feeding Different Levels of Dietary Protein and Addition of Baker's Yeast (Saccharomyces cerevisiae) on Productive Parameters of Awassi Lambs. Journal of Agricultural Science and Technology,(Accepted) ISSN 1939-1250.USA.
- Kazemi-Bonchenari, M., Rezayazdi, K., Nikkhah, A., Kohram, H., Dehghan-Banadaky M. 2010. The effects of different levels of sodium caseinate on rumen fermentation pattern, digestibility and microbial protein synthesis of Holstein dairy cows. Afri. J. Biotech., 9: 1990-1998.
- Kearl, L.C. 1982. Nutrient requirement of ruminant in developing countries. Logan: Utah State University, 117-118.

- tract digestibility of diet nutrients and on the *in situ* Degradability of alfalfa hay in Iranian Chall sheep. Pak. J. Biol. Sci., 10: 590-597. Kung, L. Jr., Hession A.O. 1995. Preventing in vitro
- lactate accumulation in ruminal fermentation by inoculation with *Megasphaera elsdenii*. J. Anim. Sci., 73: 250–256.
- Lascano, G.J., Heinrichs A.J., 2009. Rumen fermentation pattern of dairy heifers fed restricted amounts of low, medium, and high concentrate diets without and with yeast culture. Livest. Sci., 124:48– 57
- Lynch, H.A., Martin S.A. 2002. Effects of *Saccharomyces cerevisiae* culture and *Saccharomyces cerevisiae* live cells on in vitro mixed ruminal microorganism fermentation. J. Dairy Sci., 85:2603-2608.
- Markham, R., 1942. A steam distillation apparatus suitable for micro-Kjeldahl analysis. Biochem. J. 36: 790.
- Mathieu, F., Jouany, J.P., Sénaud , J. Ohatier, J.B. Bertin, G. Mercier, M. 1996. The effect of Saccharomyces cerevisiae and Aspergillus oryzae on fermentations in the rumen of faunated and defaunated sheep; protozoal and probiotic interactions. Reprod. Nutr. Dev., 36,271-287.
- Newbold, C., Wallace, R.J., Chen, X.B. MacIntosh, F.M. 1995. Different strains of Saccharomyces cerevisiae differ in their effects on ruminal bacterial numbers in vitro and in sheep. J. Anim. Sci., 1811.
- Newbold, C.J., Wallace, R.J. McIntosh, F.M. 1996. Mode of action of the yeast *Saccharomyces cerevisiae* as a feed additive for ruminants. Br. J. Nutr., 76:249.
- Newbold, C.J., McIntosh, F.M., Wallace. R.J. 1998. Changes in the microbial population of a rumen simulating fermenter in response to yeast culture. Can. J. Anim. Sci., 78: 241.
- Nisbet, D.J., Martin, S.A. 1991. Effect of a *Saccharomyces cerevisiae* culture on lactate utilization by the ruminal bacterium *Selenomonas ruminantium*. J. Anim. Sci., 69:4628.

- Plata, F.P., Mendoza, G.D., Barcena-Gama, J. R. Gonzalez, S. M. 1994. Effect of a yeast culture (*Saccharomyces cerevisiae*) on neutral detergent fiber digestion in steers fed oat straw based diets. Anim. Feed Sci. Tech., 49: 203-210.
- Rossi, C.A., Sgoifo, V. Dell-Orto, A.L. Bassini E.C., Savoin G.i. 2006. Effects of live yeast in beef cattle studied. Feedstuffs, 16, 11
- Saeed, A.A. 2008. Effect of ensiling and level of supplementation with concentrate on the voluntary intake and digestibility of wheat straw by Arabi lambs. Alquadisya J. Vet. Med.7 (1).
- SAS. 2001 . SAS/STAT User's Guide for Personal Computers. Release 6.12.SAS. Institute Inc., Cary, NC, USA.
- Shamoon, M., Saleh N., Abbo N.Y. 2009. Effects of different levels of protein treated with formaldehyde on nutrients digestibility and some rumen and blood parameters in Awassi sheep. Iraqi J. Vet. Sci., 23, Supplement II, 169-173.
- Waldrip, H.M., Martin S.A., 1993. Effects of an *Aspergillus oryzae* fermentation extract and other factors on lactate utilization by the ruminal bacterium *Megasphaera elsdenii*. J. Anim. Sci., 71:2770.
- Williams, P.E.V., Tait, C.A.G., Innes G.M., Newbold, C.J. 1991. Effects of the inclusion of yeast culture (*Saccharomyces cerevisiae* plus growth medium) in the diet of dairy cows on milk yield and forage degradation and fermentation patterns in the rumen of steers. J. Anim. Sci., 69: 3016-3026.
- Yang, W.Z., Beauchemin, K.A., Vedres, D.D. Ghorbani, G.R. Colombatto, D. Morgavi. 2004. Effects of direct-fed microbial supplementation on ruminal acidosis, digestibility, D.P. and bacterial protein synthesis in continuous culture. Anim. Feed Sci. and Tech., 114, 179–193.
- Yoon, I.K. Stern, M.D. 1996. Effects of Saccharomyces cerevisiae and Aspergillus oryzae Cultures on Ruminal Fermentation in Dairy Cows. J. Dairy Sci., 79, 411-417.
- Zinn, R.A. Owens, F.N. 1986. A rapid procedure for purine measurement and its use for estimating net ruminal protein synthesis. Can. J. Anim. Sci., 66: 157-166.