Black Sea Journal of Agriculture

doi: 10.47115/bsagriculture.1304836



Open Access Journal e-ISSN: 2618 - 6578

Research Article

Volume 6 - Issue 5: 500-510 / September 2023

SCREENING FOR SALT TOLERANCE OF 12 TURKISH TRITICALE **CULTIVARS DURING GERMINATION AND EARLY SEEDLING** STAGE

Mehmet ATAK¹, İbrahim ERTEKİN^{1*}, İbrahim ATIŞ¹

¹Hatay Mustafa Kemal University, Faculty of Agriculture, Department of Field Crops, 31060, Hatay, Türkiye

Abstract: This investigation was carried out to determine the response of 12 Turkish cultivars to different salt stress levels during the germination and early seedling stages at Hatay Mustafa Kemal University in 2022. In present research, four different sodium chloride treatments (60, 120, 180 and 240 mM) and a control (0 mM) treatment were used. Germination ratio, germination index, mean germination time, root and shoot length, root and shoot fresh weight, root and shoot dry weight and biomass weight parameters were investigated to determine the salt tolerance of triticale cultivars. Cultivars, salt doses and their interactions had significant effects on all examined characteristics. In general, germination parameters and early seedling stage characteristics of the cultivars were adversely affected by increasing salt doses. Yet, it was determined that the responses to increasing salt doses were different among the cultivars. Although Mehmetbey cultivar was undesirably affected by increased salt doses, it was found to be more resistant than the other cultivars. On the other hand, Umranhanim was determined as the most sensitive cultivar to salt stress. After investigating the resistance of Mehmetbey cultivar to salt stress under field conditions, this cultivar can be included into breeding programs or cultivated in fields with salinity problems.

Keywords: Abiotic stress, Germination, Salt stress, Seedling stage, Triticale

*Corresponding author: Hatay Mustafa Kemal University, Faculty of Agriculture, Department of Field Crops, 31060, Hatay, Türkiye E mail: ibrahim.ertkn@hotmail.com (İ. ERTEKİN) https://orcid.org/0000-0003-1196-0413 Mehmet ATAK Received: May 28, 2023

İbrahim ERTEKİN ٥D https://orcid.org/0000-0003-1393-8084

İbrahim ATIS https://orcid.org/0000-0002-0510-9625 A

Published: September 01, 2023 Cite as: Atak M, Ertekin İ, Atış İ. 2023. Screening for salt tolerance of 12 Turkish triticale cultivars during germination and early seedling stage. BSJ Agri, 6(5): 500-510.

1. Introduction

From germination to emergence stage, seeds are exposed to various abiotic stress factors such as drought, flooding, extreme heat or cold, salinity, mineral deficiency and toxicity (Khan et al., 2013). It is estimated that on-going global warming and climate change will even further aggravate the effects of abiotic stressors on plants. Climate change, naturally or caused by anthropogenic activities, is posing incredible challenges to agricultural activities around the world. Some estimates suggest that over 90 % of rural farmland was affected by abiotic stressors at some point during the growing season (Cramer et al., 2011). Therefore, it is essential to understand the stress responses of plants to identify resistant varieties that can tolerate abiotic stressors.

Salinity is a soil-based abiotic stress factor and generates important problems in agricultural production of arid and semi-arid regions. Data show that 933 million hectares, equivalent to 7% of arable land worldwide, are affected by salinity (Gangwar et al., 2020; Mora et al., 2020; Ahmadi et al., 2022). Salinity in agricultural lands significantly affects the germination, emergence, growth and crop formation of plants (Pakniyat et al., 2003; Gorji et al., 2017). Thus, it is very important to select species and/or cultivars suitable for such agricultural lands for

production.

Triticale is primarily grown for feed grain and biomass production. In addition, the stems are used as straw, while the grains are used in human nutrition. Whatever the advantages of this plant, history of triticale has been shaped by humans. Nearly 100 years of research has been conducted on botanical and genetic properties of triticale species to turn them into a product (Haesaert and de Baets, 1996; Mergoum and Gomez-Macpherson, 2004). It has been found that triticale could tolerate some abiotic stress conditions better than the other cereal species (Roake et al., 2009). For instance, Motzo et al. (2013) reported that triticale was more drought tolerant than durum wheat. The USDA salinity laboratory has reported that the salinity tolerance of triticale was better than wheat and even similar to barley (Blum, 2014).

Accepted: July 28, 2023

Triticale is usually seen as an alternative of other small grain cereals, primarily wheat and barley, for growing under adverse conditions or in low-input farming systems. The presence of appropriate genetic variation is a pre-requisite for the development of any character through selection and reproduction. It has been determined that there was an intraspecific variation in salt tolerance of triticale plants (Norlyn and Epstein, 1984). On the other hand, triticale has the potential to be

BSJ Agri / Mehmet ATAK et al.



an important genetic resource for the transfer of resistance genes against biotic and abiotic stress conditions (Vaillancourt et al., 2008). Successful seed germination plays a critical role in ensuring the desired plant density and economic production. Saline soil conditions significantly limit seed germination (Almansouri et al., 2001; Atis, 2011). The first step in determining the genetic potential of this plant for salt tolerance is testing it at germination and early seedling stages.

Various techniques have been suggested to protect plants from environmental stresses. One of these techniques is the identification of salt-resistant species and/or cultivars. In this study, tolerance of some Turkish triticale cultivars to different salinity levels during germination and early seedling stages were investigated.

2. Materials and Methods

The research was conducted under laboratory conditions in Field Crops Department of Mustafa Kemal University, Faculty of Agriculture in 2022. Twelve triticale (X Triticosecale Wittmak) cultivars were used as plant material of the present study. Information about triticale cultivars are provided in Table 1.

Table 1. Turkish triticale cultivars used in the study andtheir registration institutions

Name of	Registration institutions		
cultivars			
	Bahri Dagdas International		
Alperbey	Agricultural Research Institute		
	Directorate		
Aysehanim	Eastern Mediterranean Transitional		
Aysenanni	Zone Research Institute Directorate		
Bera	Yonca Agriculture Products		
Egevildizi	Ege Agricultural Research Institute		
Egeynulzi	Directorate		
	Gap International Agricultural		
Esin	Research and Centre of Education		
	Directorate		
Karma 2000	Transitional Zone Agricultural		
Kai illa 2000	Research Institute Directorate		
Malana atla ana	Eastern Mediterranean Transitional		
Mehmetbey	Zone Research Institute Directorate		
	Bahri Dagdas International		
Mikham-2002	Agricultural Research Institute		
	Directorate		
	Bahri Dagdas International		
Ozer	Agricultural Research Institute		
	Directorate		
	Bahri Dagdas International		
Tatlicak 97	Agricultural Research Institute		
	Directorate		
Truva	Limagrain Turkiye		
Umranhanim	East Anatolian Agricultural Research		
omrannanim	Institute Directorate		

The experimental design was two-factorial arranged in a completely randomized design with four replications. Four salt doses (60, 120, 180 and 240 mM) and control (distilled water) were used for salt stress in germination media. All salt solutions were prepared with sterile distilled water. Triticale seeds were sterilized using sodium hypochlorite (rate of 1%). To sterilize the seeds, 60 g seeds were weighed and then were washed with 100 ml of 1% sodium hypochlorite by shaking for 10 minutes. Sterilized seeds were washed 3 times with sterilized distilled water to remove chemical residues over the seeds. Sterile disposable Petri dishes with 9 cm diameter were used to germinate the seeds under salt stress. Two-layer filter paper was placed in Petri dishes and 10 mL salt solution for salt stress and 10 mL sterilized distilled water for control was used in germination media. To sow the seeds into Petri dishes, a sterile cabin was used to ensure sterile media during the germination and early seedling stage. Seeds treated with control and salt doses were incubated in an incubator at 24±1 °C for 10 days. Germinated seeds were counted in every 24 hours during 7 days. With the use of number of germinated seeds, germination ratio (GR), germination index (GI) and mean germination time (MGT) were calculated. At the end of 10 days, all Petri dishes were opened and root and shoot length (RL and SL), root fresh weight (RFW), shoot fresh weight (SFW), root dry weight (RDW) and shoot dry weight (SDW) characteristics were measured on seedlings. The RFW and SFW were weighed and the samples were dried in an oven at 65 °C for 24 hours. Weighing was made to determine the RDW and SDW characteristics of the dried samples (Equations 1-3).

$$GR\% = \frac{Total \ Germinated \ Seeds}{Total \ Seeds \ Used \ for \ Germination \ Test} \times 100$$
(1)

$$GI = \sum G/T \tag{2}$$

where; G is the number of germinated seeds per day and T is the germination period.

$$MGT (day) = \sum (n \times d) / N$$
(3)

where; n is the number of seeds germinated on each day, d is the number of days from the beginning of the test and N is the total number of seeds germinated at the termination of the experiment (Ellis and Roberts, 1981).

All data obtained from the present experiments were subjected to two-way ANOVA and biplot analysis with the use of SAS JMP 13 statistical software. The Tukey pairwise test was applied to compare significant means (P<0.05) (Genç and Soysal, 2018).

3. Results and Discussion

3.1. Effects of Cultivars on Germination Parameters and Seedling Properties

Effects of cultivars on germination and seedling parameters are provided in Table 2. All characteristics were significantly (P<0.0001) affected by cultivars. The data for GR, GI, MGT, RL and SL are given Table 3. GR values of the cultivars ranged from 36.50% to 87.25% with the highest value from Mehmetbey cultivar and the lowest value from Esin cultivar. Egevildizi and Aysehanim cultivars gave similar results with Mehmetbey cultivar. Esin cultivar with lowest GR was placed into the same group with Bera and Karma 2000 cultivars. The GI values of the cultivars varied between 3.05 and 8.16 with the highest value from Mehmetbev cultivar and the lowest value from Bera cultivar. However, Bera, Esin and Karma 2000 cultivars were placed into the same group. MGT values ranged from 2.55 days to 6.47 days with the highest value from Umranhanim cultivar and the lowest value from Ozer cultivar. In other words, Ozer cultivar achieved the fastest germination under different salt doses. RL values of the cultivars varied between 1.99 - 9.67 cm with the highest value from Aysehanim cultivar and the lowest value from Umranhanim cultivar. SL values of the cultivars changed between 4.56 and 9.97 cm.

The mean values for the parameters of RFW, SFW, RDW, SDW and BW are given in Table 4. RFW values of the cultivars varied between 21.07 - 82.50 mg plant⁻¹ with the highest value from Mehmetbey cultivar and the lowest value from Umranhanim cultivar. SFW values of the cultivars ranged between 38.81 and 85.95 mg plant-1 with the highest value from Karma 2000 cultivar and the lowest value from Umranhanim cultivar. RDW values of the cultivars varied between 4.00 and 10.85 mg plant⁻¹ with the highest value from Mikham-2002 cultivar and the lowest value from Umranhanim cultivar. SDW values of the cultivars changed between 5.44 and 10.45 mg plant⁻¹ with the highest value from Mikham-2002 cultivar and the lowest value from Umranhanim cultivar. BW values of the cultivars varied between 994.4 and 3019.2 mg Petri-1 with the highest value from Mehmetbey cultivar and the lowest value from Umranhanim cultivar. 3.2. Effects of Salt Doses on Germination Parameters and Seedling Properties

Salt doses had significant effects on germination parameters and seedling properties of triticale cultivars (Table 2). Mean values for GR, GI, MGT, RL and SL at different salt doses are given Table 5. Decreasing GR values were seen with increasing salt doses. As compared to control treatment, 240 mM salt dose yielded 38.29% reduction in GR. The GI values also decreased with increasing salt doses.

Table 2. Effects of cultivars, salt doses and their interactions on investigated parameters

Items	Cultivars (C)	Salt doses (SD)	C×SD
Germination ratio, GR, (%)	<.0001	<.0001	<.0001
Germination index, GI	<.0001	<.0001	<.0001
Mean germination time, MGT, (day)	<.0001	<.0001	<.0001
Root length, RL, (cm)	<.0001	<.0001	0.0002
Shoot length, SL, (cm)	<.0001	<.0001	0.0050
Root fresh weight, RFW, (mg/plant)	<.0001	<.0001	0.0002
Shoot fresh weight, SFW, (mg/plant)	<.0001	<.0001	0.0037
Root dry weight, RDW, (mg/plant)	<.0001	<.0001	0.0016
Shoot dry weight, SDW, (mg/plant)	<.0001	<.0001	0.0055
Biomass weight, BW, (mg/Petri)	<.0001	<.0001	<.0001

Table 3. Mean values and Tukey pair-wise test results for GR, GI, MGT, RL and SL of the cult	ivars
Tuble 5. Mean values and Takey pair wise test results for any of, Mar, the and be of the car	.ivui 5

Cultivars		Inv	restigated parameter	S	
Cultivals	GR (%)	GI	MGT (day)	RL (cm)	SL (cm)
Alperbey	71.00±5.21 bcd	6.01±0.45 ^{cd}	4.19±0.20 bc	2.38±0.68 ^f	5.37±0.90 de
Aysehanim	81.25±4.59 ab	7.07±0.49 ^b	3.38±0.19 cde	9.67±1.46 ª	7.78±1.18 bc
Bera	38.75±5.39 g	3.05±0.42 f	4.14±0.23 bc	3.32±0.40 ef	6.42±0.79 ^{cd}
Egeyildizi	78.75 ± 4.78 ab	5.80±0.39 cd	4.84±0.21 b	5.30±0.77 ^{cde}	7.27±1.03 bc
Esin	36.50±5.80 g	3.21±0.48 f	4.58±0.37 b	6.81±1.38 bc	7.83±1.07 bc
Karma 2000	38.00±3.86 g	3.45±0.28 ^f	3.10±0.26 de	5.78±0.82 ^{b-e}	8.33±1.06 ^{ab}
Mehmetbey	87.25±3.49 ª	8.16±0.27 ª	3.21±0.12 de	8.42±1.13 ^{ab}	7.35±1.19 bc
Mikham-2002	60.75±4.52 def	4.79±0.39 e	4.88±0.21 b	4.50±0.48 ^{c-f}	7.66±1.03 bc
Ozer	60.50±5.06 ef	5.71±0.50 d	2.55±0.11 e	6.59±0.97 bcd	8.51±1.10 ab
Tatlicak 97	67.50±6.00 cde	5.61±0.51 de	4.61±0.24 b	4.12±0.63 def	5.21±0.92 de
Truva	74.75±5.97 bc	6.61±0.51 bc	3.71± 0.17 ^{cd}	5.45±0.75 ^{cde}	9.97±1.20 ª
Umranhanim	54.75±5.97 ^f	4.83±0.47 ^e	6.47±0.45 ª	1.99±0.19 ^f	4.56±0.88 ^e

GR= germination ratio, GI= germination index, MGT= mean germination time, RL= root length, SL= shoot length.

Increasing MGT values were seen with increasing salt doses. The salt doses of 120, 180 and 240 mM yielded similar MGT values with 4.47, 4.51 and 4.37 days, respectively. RL values varied between 1.99 - 8.76 cm. Increasing salt doses significantly reduced RL values. As compared to control treatment, 240 mM salt dose reduced RL values by 22.72%. Similar findings were also observed for SL values. As compared to RL values, SL results were more affected by increasing salt doses.

The mean values for RFW, SFW, RDW, SDW and BW at different salt doses are given Table 6. RFW values ranged from 32.88 to 74.49 mg plant⁻¹ with the highest value from the control treatment and the lowest value from 240 mM salt dose. Decreasing RFW values were seen

with increasing salt doses. The salt doses of 180 mM and 240 mM yielded similar results. SFW values varied between 21.11 - 120.70 mg plant⁻¹. Significant decreases were seen in SFW values with increasing salt doses. RDW values varied between 6.51 - 8.90 mg plant⁻¹ with the highest value from 60 mM salt dose and the lowest value from 240 mM salt dose. The 180 mM and 240 mM salt doses yielded similar results. In addition, control, 60 mM and 120 mM treatments yielded similar results. SDW values of control, 60 mM, 120 mM, 180 mM and 240 mM treatments were respectively recorded as 11.86, 10.95, 9.62, 7.20 and 4.18 mg plant⁻¹. BW values changed between 434.2 and 3599.9 mg Petri⁻¹. Decreasing BW values were seen with increasing salt doses.

		Inv	estigated paramete	rs	
Cultivars	RFW	SFW	RDW	SDW	BW
	(mg plant ⁻¹)	(mg plant ⁻¹)	(mg plant ⁻¹)	(mg plant ⁻¹	(mg Petri-1)
Alperbey	38.61±4.61 def	63.63±7.59 bc	5.78±0.53 de	8.14±0.78 ab	1057.9±231.7 d
Aysehanim	70.12±8.50 ab	75.80±10.04 ^{ab}	8.87 ± 0.53 ab	8.75±0.83 ab	2635.9±394.5 ab
Bera	35.86±5.70 ef	68.59±6.69 abc	6.25±0.74 ^{cd}	9.16±0.79 ab	965.8±180.1 d
Egeyildizi	55.75±8.06 ^{b-e}	68.56±9.11 abc	6.54±0.47 ^{cd}	9.30±0.76 ^{ab}	2180.9±350.1 bc
Esin	62.63±7.59 ^{abc}	73.37±10.60 ^{ab}	7.88 ± 0.43 bc	9.81±0.83 ^a	2352.6±387.3 ^b
Karma 2000	57.46±4.84 bcd	85.95±11.64 ^a	6.59±0.60 ^{cd}	8.60±0.63 ab	1325.9±219.0 d
Mehmetbey	82.50±6.42 ª	72.43±12.57 ab	10.49±0.34 a	8.54±1.04 ab	3019.2±379.7 ^a
4 Aikham-2002	70.17 ± 5.86 ab	74.22±9.63 ab	10.85±0.57 ^a	10.45±0.96 ª	2112.0±321.0 bc
Dzer	74.57±5.93 ^{ab}	80.04 ± 10.58 ab	10.35±0.45 ^a	9.74±0.86 ª	2111.5±345.8 bc
Fatlicak 97	43.21±4.64 cde	49.84±9.04 cd	6.76±0.41 ^{cd}	7.35±0.85 bc	1571.9±281.2 ^{cd}
Truva	57.16±7.10 bcd	81.40±9.85 ab	6.87±0.59 bcd	9.86±0.83 ª	2452.4±364.2 ^{ab}
Jmranhanim	21.07±1.98 ^f	38.81±6.10 ^d	4.00±0.36 ^e	5.44±0.65 ^c	994.4±153.4 ^d

RFW= root fresh weight, SFW= shoot fresh weight, RDW= root dry weight, SDW= shoot dry weight, BW= biomass weight.

Salt dagaa (mM)		Inv	vestigated paramet	ers	
Salt doses (mM)	GR (%)	GI	MGT (day)	RL (cm)	SL (cm)
Control	88.96±1.74 ª	7.77±0.22 a	3.48±0.13 b	8.76±0.75 ª	12.35±0.33 a
60	76.15±3.35 b	6.53±0.28 b	3.87±0.15 b	8.05±0.74 ª	11.04±0.39 b
120	62.50±3.59 °	5.21±0.31 °	4.47±0.23 a	5.11±0.40 b	7.57±0.42 °
180	50.73±3.25 d	4.19±0.25 d	4.51±0.23 a	2.90±0.20 °	3.63±0.27 d
240	34.06±2.49 e	3.09±0.22 e	4.37±0.26 ^a	1.99±0.12 °	1.34±0.13 e

GR= germination ratio, GI= germination index, MGT= mean germination time, RL= root length, SL= shoot length.

	Investigated parameters				
Salt doses (mM)	RFW	SFW	RDW	SDW	BW
	(mg plant ⁻¹)	(mg plant-1)	(mg plant ⁻¹)	(mg plant ⁻¹)	(mg Petri ⁻¹)
Control	74.49±4.50 ^a	120.70±4.02 a	8.20±0.33 a	11.86±0.31 ^a	3599.9±176.5 ª
60	73.52±4.92 ^a	96.78±3.83 b	8.90±0.43 a	10.95±0.48 ^a	2801.4±188.6 ^b
120	58.50±4.08 b	66.96±3.28 °	7.86±0.45 a	9.62±0.38 b	1772.5±152.4 °
180	39.40±2.98 c	41.39±4.60 d	6.52±0.39 b	7.20±0.38 °	883.8±68.4 d
240	32.88±2.82 ^c	21.11±1.97 ^e	6.51±0.47 ^b	4.18±0.35 d	434.2±41.8 ^e

RFW= root fresh weight, SFW= shoot fresh weight, RDW= root dry weight, SDW= shoot dry weight, BW= biomass weight.

3.3. Effects of Interactions (Cultivar × Salt Dose) on Germination Parameters and Seedling Properties Cultivar × salt dose interactions had significant effects germination parameters and early seedling characteristics. Interaction bar-charts of all investigated properties are provided in Figure 1 - 10. The GR values of

BSJ Agri / Mehmet ATAK et al.

all cultivars decreased with increasing salt doses (Figure 1). In terms of GR, Mehmetbey cultivar was identified as the most resistant at 240 mM salt dose. The GI values of all Triticale cultivars also decreased with increasing salt dose (Figure 2). The highest GI at 240 mM salt dose was obtained from Mehmetbey cultivar. MGT values did change significantly with changing salt doses (Figure 3). However, as compared to other cultivars, MGT values of Umranhanim cultivar increased with increasing salt doses. RL values of Triticale cultivars substantially decreased with increasing salt doses (Figure 4). Similar results were also found for SL (Figure 5). These results indicated that seedling growth was adversely affected by increasing salt doses. The RFW values of the cultivars

decreased with increasing salt doses (Figure 6). The lowest decrease in RFW was seen in Ozer cultivar. SFW values of all cultivars significantly decreased with increasing salt doses (Figure 7). In terms of SFW, Mehmetbey cultivar was identified as the most adversely affected from salt stress. The RDW and SDW values significantly decreased with increasing salt doses (Figure 8 and 9). All cultivars practically yielded identical results for RDW under 240 mM salt stress as compared to the control. The lowest SDW value was seen in 240 mM salt dose of Mehmetbey cultivar. The BW values of triticale cultivars decreased as the salt dose increased (Figure 10).

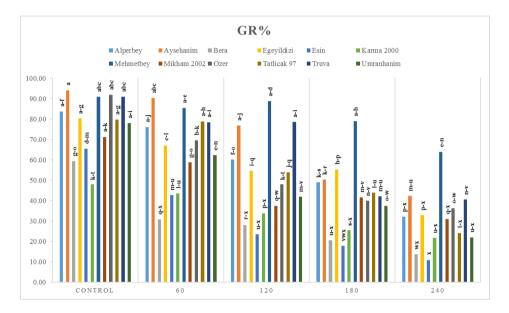


Figure 1. Effects of interactions on germination ratio (GR) of some Turkish triticale cultivars.

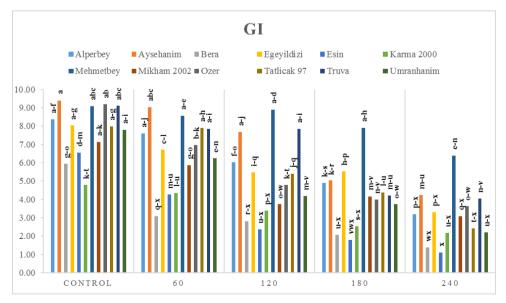


Figure 2. Effects of interactions on germination index (GI) of some Turkish triticale cultivars.

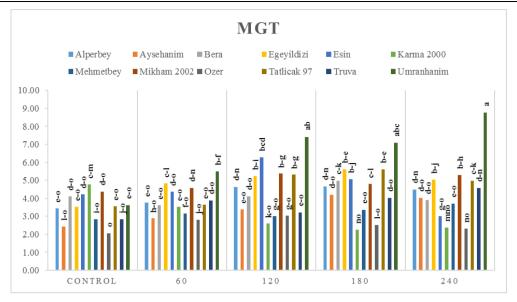


Figure 3. Effects of interactions on mean germination time (MGT) of some Turkish triticale cultivars.

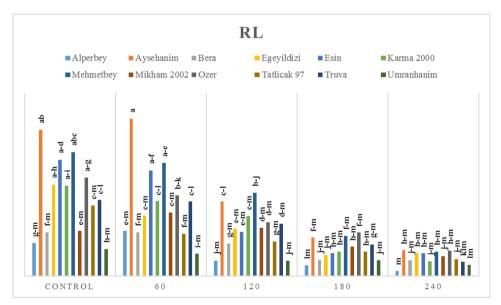


Figure 4. Effects of interactions on root length (RL) of some Turkish triticale cultivars.

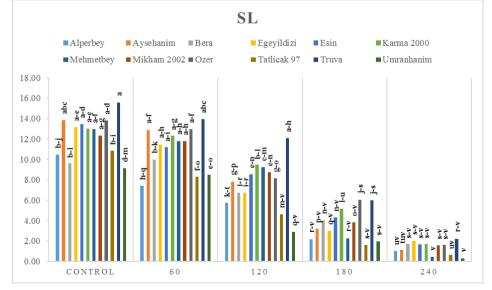


Figure 5. Effects of interactions on shoot length (SL) of some Turkish triticale cultivars.

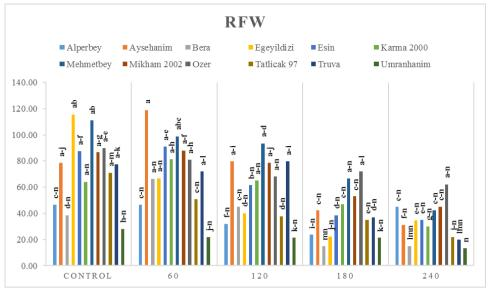


Figure 6. Effects of interactions on root fresh weight (RFW) of some Turkish triticale cultivars.

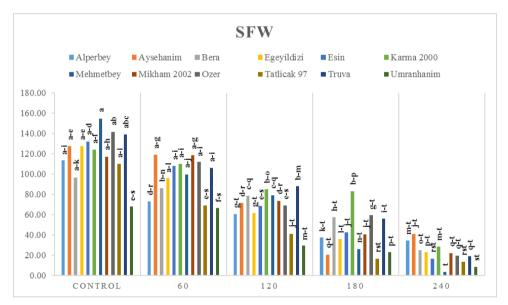


Figure 7. Effects of interactions on shoot fresh weight (SFW) of some Turkish triticale cultivars.

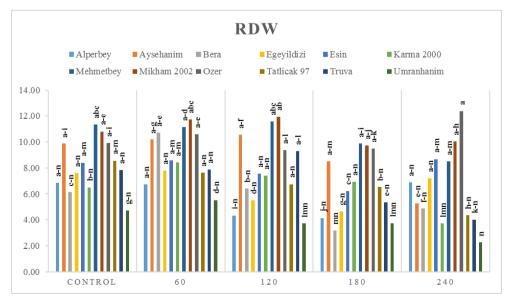


Figure 8. Effects of interactions on root dry weight (RDW) of some Turkish triticale cultivars.

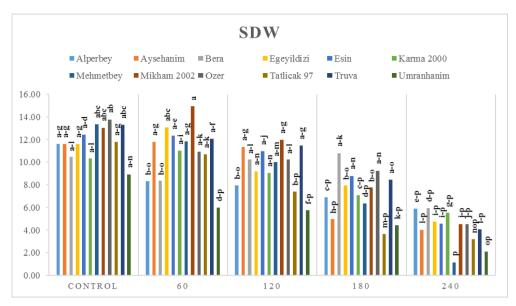


Figure 9. Effects of interactions on shoot dry weight (SDW) of some Turkish triticale cultivars.

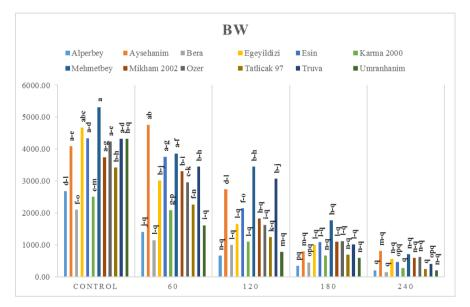


Figure 10. Effects of interactions on biomass weight (BW) of some Turkish triticale cultivars.

The GR values of the cultivars generally decreased with increasing salt doses (Figure 1). Germination ratio is a highly significant parameter for successful production of field crops particularly in salt-affected soils (Farooq et al., 2015). Similar to present germination ratios, it has been generally reported that germination of plants was adversely affected by increasing salt stress levels during the germination stage (Ashraf and Foolad, 2005; Atak et al., 2006; Farsiani and Ghobadi, 2009; Atış, 2011; Konuşkan et al., 2017). The GI values of the cultivars also decreased significantly with increasing salt doses (Figure 2). However, each triticale cultivar yielded different germination index results under different salt stress levels (Table 2). It has been reported in many studies that the germination index of plants decreased significantly with increasing salt doses (Khayatnezhad and Gholamin, 2011; Ologundudu et al., 2014; Ertekin et al., 2017; Süren and Kızılşimşek, 2020). On the other hand, similar to

present findings, it was determined that different responses to increased salt stress levels occurred even among the cultivars of different plants (Bybordi and Tabatabaei, 2009; Khayatnezhad and Gholamin, 2011; Ologundudu et al., 2014). Salt stress caused an increase in mean germination time (MGT) characteristic of the cultivars (Figure 3). It has been reported by various research that mean germination time of plants was prolonged due to increasing salt stress doses (Nizam, 2011; Elouaer and Hannachi, 2012; Cokkizgin, 2012). Root and shoot lengths (RL and SL) of triticale cultivars decreased significantly with increasing salt doses. In terms of RL and SL characteristics, there were significant differences among cultivars (Table 2). It has been reported by various studies that increasing salt doses inhibit shoot and root growth of field crops (Rios-Gonzalez et al., 2002; Szalai and Janda, 2009; El Sayed and El Sayed, 2011; Qu et al., 2012). Root and shoot fresh

weights (RFW and SFW) decreased as the salt dose increased (Figure 6 and Figure 7). It has been reported that root and shoot growth were significantly reduced in canola due to increasing doses (Bybordi and Tabatabsei, 2009). Although there was a growth regression in the roots at increasing salt stress levels, it was determined that the shoots were more adversely affected than the roots (Munns, 2012). In this study, in terms of root dry weight (RDW), each cultivar vielded different responses to different salt doses (Figure 8). Indeed, it has been reported that some cultivars have increased ion uptake and dry weight due to the salt in the germination medium, while some have no ion uptake and their root dry weights have decreased (Khayatnezhad and Gholamin, 2011; Nizam, 2011; Elouaer and Hannachi, 2012). Shoot dry weight (SDW) property of triticale cultivars was also adversely affected by increasing salt doses (Figure 9). It has been reported by various studies that shoot growth in plants was significantly restricted due to increasing salt doses (Atış, 2011; Ertekin et al., 2017; Ertekin et al., 2018; Ertekin et al., 2022). Biomass weight (BW) of triticale cultivars decreased as the salt dose increased (Figure 10). It has been reported by various studies that growth was restricted and biomass weight decreased in plants under various abiotic stress conditions (Ertekin et al., 2020; Ertekin and Bilgen, 2021; Aygün et al., 2022).

3.4. Evaluation of Cultivars by Principal Component Analysis

Correlation biplots of principle components 1 and 2 of the PCA results obtained from data of germination and early seedling properties of twelve triticale cultivars subjected different NaCl doses are illustrated in Figure 11. Principle component 1 (F1) described 59.46% of the original information and principle component 2 (F2) described 22.25% (81.1% by two principle components). PCA analysis allowed easy visualization of complex data germination parameters and early seedling on parameters of twelve triticale cultivars. To examine the contributors to the principle components, the germination and early seedling characteristics in F1 and F2 were compared. It was clear that GR, GI, RL, RFW, RDW and BW were grouped with positive axis on the upper right side of the biplot, suggesting that these parameters had a positive correlation among themselves. The cultivars clustered in the upper right of the biplot graph were Mehmetbey and Ayşehanim cultivar and thus, it can be said that these cultivars were superior in terms of the characteristics in the upper right. MGT values were clustered on the upper left side of the biplot, while SL, SFW and SDW were found on lower right portion of the biplot. Bera, Esin and Karma 2000 cultivars were further away from GR and GI parameters. Ümranhanim cultivar was found further away from many of the studies traits.

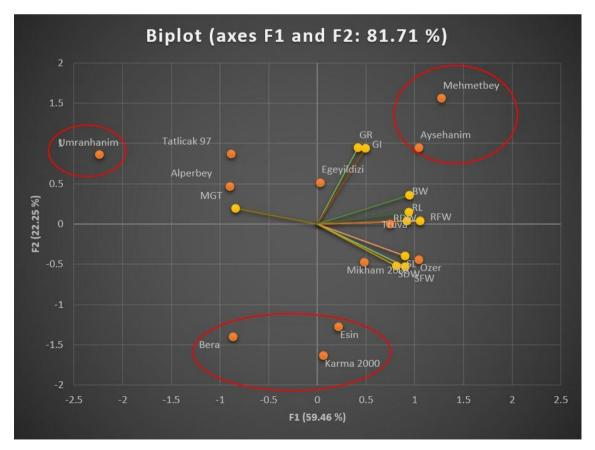


Figure 11. Correlation biplots of principle components 1 and 2 of the PCA results obtained from data on germination parameters and early seedling properties of twelve triticale cultivars subjected to different NaCl doses.

4. Conclusion

In this study, germination parameters and early seedling properties of Turkish triticale cultivars were investigated under different salt stress levels. In general, germination parameters and early seedling stage characteristics of the cultivars were adversely affected by increasing salt doses. Yet, it was determined that the response to increasing salt doses were different among the triticale cultivars. Although Mehmetbey cultivar was adversely affected by increased salt doses, it was found to be more resistant to saline conditions than the other cultivars. On the other hand, Umranhanim cultivar was identified as the most sensitive cultivar to salt stress. After investigating the resistance of Mehmetbey triticale cultivar to salt stress under field conditions, this cultivar can be included into breeding programs or cultivated in areas with salinity problems.

Author Contributions

The percentage of the author(s) contributions is presented below. All authors reviewed and approved the final version of the manuscript.

	M.A.	İ.E.	İ.A.
С	30	40	40
D	50	40	10
S	50		50
DCP	25	50	25
DAI	10	70	20
L	25	50	25
W	30	40	30
CR	40	20	40
SR	30	50	20
РМ	60	20	20
FA	30	40	30

C=Concept, D= design, S= supervision, DCP= data collection and/or processing, DAI= data analysis and/or interpretation, L= literature search, W= writing, CR= critical review, SR= submission and revision, PM= project management, FA= funding acquisition.

Conflict of Interest

The authors declared that there is no conflict of interest.

Ethical Consideration

Ethics committee approval was not required for this study because there was no study on animals or humans.

References

- Ahmadi F, Mohammadkhani N, Servati M. 2022 Halophytes play important role in phytoremediation of salt-affected soils in the bed of Urmia Lake. Iran Sci Rep, 12: 12223.
- Almansouri M, Kinet JM, Lutts S. 2001. Effect of salt and osmotic stresses on germination in durum wheat (Triticum durum Desf.). Plant Soil, 231: 243-254.
- Ashraf M, Foolad MR. 2005. Pre-sowing seed treatment-a shotgun approach to improve germination growth and crop yield under saline and none-saline conditions. Adv Agron, 88: 223–271.

Atak M, Kaya MD, Kaya G, Cikili Y, Çiftci CY. 2006. Effects of BSJ Agri / Mehmet ATAK et al.

NaCl on the germination, seedling growth and water uptake of triticale. Turk J Agric Forest, 30(1): 39-47.

- Atis I. 2011. Effects of salt stress on germination and seedling growth of some sorghum (Sorghum bicolor L. Moench) cultivars. Süleyman Demirel Üniv Zir Fak Derg, 6(2): 58-67.
- Aygün YZ, Atis I, Ertekin I. 2022. Germination and early seedling growth of different quinoa (Chenopodium quinoa Willd.) genotypes under cadmium (CdCl2) stress. Mustafa Kemal Univ J Agri Sci, 27(1): 1-8.
- Blum A. 2014. The abiotic stress response and adaptation of triticale A review. Cereal Res Commun, 42(3): 359-375.
- Bybordi A, Tabatabaei J. 2009. Effect of salinity stress on germination and seedling properties in canola cultivars (Brassica napus L.). Not Bot Horti Agrobot, 37(1): 71-76.
- Cokkizgin A. 2012. Salinity stress in common bean (Phaseolus vulgaris L.) seed germination. Not Bot Horti Agrobot, 40(1): 177-182.
- Cramer GR, Urano K, Delrot S, Pezzotti M, Shinozaki K. 2011. Effects of abiotic stress on plants: a systems biology perspective. BMC Plant Biol, 11: 163.
- El Sayed H, El Sayed A. 2011. Influence of salinity stress on growth parameters, photosynthetic activity and cytological studies of Zea mays L. plant using hydrogel polymer. Agric Biol J North Americ, 2(6): 907-920.
- Ellis RA, Roberts EH. 1981. The quantification of ageing and survival in orthodox seeds. Seed Sci Tech, 9: 373-409.
- Elouaer MA, Hannachi C. 2012. Seed priming to improve germination and seedling growth of safflower (Carthamus tinctorius) under salt stress. EurAsian J Biosci, 6: 76-84.
- Ertekin EN, Bilgen M. 2021. Effects of some heavy metals on germination and early seedling growth of maize (Zea mays L.). Biologic Diver Conver, 14(2): 198-207.
- Ertekin EN, Ertekin I, Bilgen M. 2020. Effects of some heavy metals on germination and seedling growth of sorghum. KSU J Agric Nat, 23(6): 1608-1615.
- Ertekin I, Yilmaz S, Atak M, Can E, Çeliktas N. 2017. Effects of salt stress on germination of some common vetch (Vicia sativa L.) cultivars. Mustafa Kemal Univ J Agric Fac, 22(2): 10-18.
- Ertekin I, Yilmaz S, Atak M, Can E. 2018. Effects of different salt concentrations on the germination properties of Hungarian vetch (Vicia pannonica Crantz.) cultivars. Turk J Agric Nat Sci, 5(2): 175-179.
- Ertekin I, Yilmaz S, Can E. 2022. Determination of responses to salt stress of some fescue (Festuca spp.) species at germination and seedling stages. Mustafa Kemal Univ J Agric Sci, 27(2): 266-271.
- Farooq M, Hussain M, Wakeel A, Kadambot H, Siddique M. 2015. Salt stress in maize: effects, resistance mechanisms, and management. A review. Agron Sustain Dev, 35: 461-481.
- Farsiani A, Ghobadi ME. 2009. Effects of PEG and NaCl stress on two cultivars of corn (Zea mays L.) at germination and early seedling stages. World Acad Sci Eng Technol, 57: 382-385.
- Gangwar P, Singh R, Trivedi M, Tiwari RK. 2020. Sodic soil: Management and reclamation strategies. Springer, Singapore, pp: 175-190.
- Genç S, Soysal Mİ. 2018. Parametric and nonparametric post hoc tests. BSJ Eng Sci, 1(1): 18-27.
- Gorji T, Sertel E, Tanik A. 2017. Monitoring soil salinity via remote scarce sensing technology under data conditions: A case study from Turkey. Ecol Indic, 74: 384-391.
- Haesaert G, De Baets EGA. 1996. Preharvest sprouting resistance in triticale: preliminary results. In: Guedes-Pinto, H., Darvey, N., Carnide, V. P. (eds) Triticale: today and tomorrow, book series: developments in plant breeding, vol

5, Springer, Dordrecht, Germany, pp: 615–622.

- Khan MA, Iqbal M, Akram M, Ahmad M, Hassan MW, Jamil M. 2013. Recent advances in molecular tool development for drought tolerance breeding in cereal crops: a review. Zemdirbyste-Agric, 100(3): 325-334.
- Khayatnezhad M, Gholamin R. 2011. Effects of salt stress levels on five maize (Zea mays L.) cultivars at germination stage. African J Biotech, 10(60): 12909-12915.
- Konuşkan O, Gozubenli H, Atis I, Atak M. 2017. Effects of salinity stress on emergence and seedling growth parameters of some maize genotypes (Zea mays L.). Turk J Agric Food Sci Technol, 5(12): 1668-1672.
- Mergoum M, Gómez-Macpherson H. 2004. Triticale improvement and production: FAO plant production and protection paper 179. Food and Agriculture Organization of the United Nations, Rome, Italy, pp: 172.
- Mora O, Le Mouël C, De Lattre-Gasquet M, Donnars C, Dumas P, Réchauchère O, Brunelle T, Manceron S, Marajo-Petitzon E, Moreau C, Barzman M, Forslund A, Marty P. 2020. Exploring the future of land use and food security: A new set of global scenarios. PLoS One, 15(7): e0235597.
- Motzo R, Pruneddu G, Giunta F. 2013. The role of stomatal conductance for water and radiation use efficiency of durum wheat and triticale in a Mediterranean environment. Eur J Agron, 44: 87-97.
- Munns R. 1993. Physiological processes limiting plant growth in saline soils: Some dogmas and hypotheses. Plant Cell Environ, 16: 15-24.
- Nizam I. 2011. Effects of salinity stress on water uptake, germination and early seedling growth of perennial ryegrass. African J Biotech, 10(51): 10418-10424.

Norlyn JD, Epstein E. 1984. Variability in salt tolerance of four

triticale lines at germination and emergence. Crop Sci, 24(6): 1090-1092.

- Ologundudu AF, Adelusi AA, Akinwale RO. 2014. Effect of salt stress on germination and growth parameters of rice (Oryza sativa L.). Not Sci Biol, 6(2): 237-243.
- Pakniyat H, Kazemipour A, Mohammadi GA. 2003. Variation in salt tolerance of cultivated (Hordeum vulgare L.) and wild (H. spontaneum C. Koch) barley genotypes from Iran. Iran Agric Res, 22: 45-62.
- Qu Y, Huang C, Zhang J, Chen B. 2012. Efficient dehydration of fructose to 5-hydroxymethylfurfural catalyzed by a recyclable sulfonated organic heteropolyacid salt. Bioresour Technol, 106: 170-172.
- Rios-Gonzalez K, Erdei L, Lips SH. 2002. The activity of antioxidant enzymes in maize and sunflower seedlings as affected by salinity and different nitrogen sources. Plant Sci, 162(6): 923-930.
- Roake J, Trethowan R, Jessop R, Fittler M. 2009. Improved triticale production through breeding and agronomy, 1A-102. Cooperative Research Centre for an Internationally Competitive Pork Industry, Willaston, South Australia, pp: 28.
- Süren EN, Kızılşimşek M. 2020. Effects of different salinity stress levels on germination and early seedling performance of some tall Fescue (F. arundinacea) species. Mustafa Kemal Univ J Agric Sci, 25(2): 189-197.
- Szalai G, Janda T. 2009. Effect of salt stress on the salicylic acid synthesis in young maize (Zea mays L.) plants. J Agron Crop Sci, 195: 165-171.
- Vaillancourt A, Nkongolo KK, Michael P, Mehes M. 2008. Identification, characterization, and chromosome locations of rye and wheat specific ISSR and SCAR markers useful for breeding purposes. Euphytica, 159(3): 297-306.